35222 RECEIVED AND PLACED ON FILE –BOARD OF TRUSTEES COMMUNITY COLLEGE DISTRICT NO. 508 AUGUST 1, 2024



Chicago Roadmap Presentation for City Colleges of Chicago Board of Trustees August 1, 2024



CITY COLLEGES® OF CHICAGO

An Unprecedented Partnership...

A Roadmap for Success:

Two of the nation's largest educational systems, CPS and CCC, along with the City of Chicago, partner to break down institutional silos and help students move to and through college and into careers.

Goal:

Ensure all our students, regardless of ZIP code, have the same opportunities to get to and through college, paving the way for economic success equitably.



Schools



How it Started: Evidence-based Research Identified Key Assets & Challenges Facing CPS-CCC Students



8 Assets	12 Challenges		
High School	High School		
Early College Coursework	 Not enough students graduate HS ready for college-level coursework Not enough students taking college-level coursework in HS Not enough career exploration before graduation 		
Transition Zone (12 th grade- 1 st year postsecondary)	Students on margin get less opportunities		
— ··· · · · · · · · · · ·	Transition Zone (12 th grade- 1 st year postsecondary)		
 Transitional Math holds promise STAR Scholarship Four-year innovative models for transition programming 	 CCC enrollment process is confusing At CCC, academic interventions inconsistent Unclear transfer pathways 		
Cross-cutting			
- Work based learning gaining memortum	Cross-cutting		
 Work-based learning gaining momentum Structures to support underserved students for increasing access serving as foundation 	 Students struggle to finance 4-year college pathway More support for social & emotional competencies Nonprofits fill gaps but not for those with most need 		
Partnership			
CPS-CCC Executives	Partnership		
 Strong partnership examples between some CPS schools & CCC campuses 	CPS, CCC & Nonprofits don't have access to same key information about students to effectively guide them through transition		

The Goal: More Graduates in More Jobs to Create Economic Mobility & Opportunity



The Roadmap is focused on three **systems-wide outcomes that drive success for all students**, particularly those most marginalized by how our education systems have worked historically.

Chicago Roadmap »

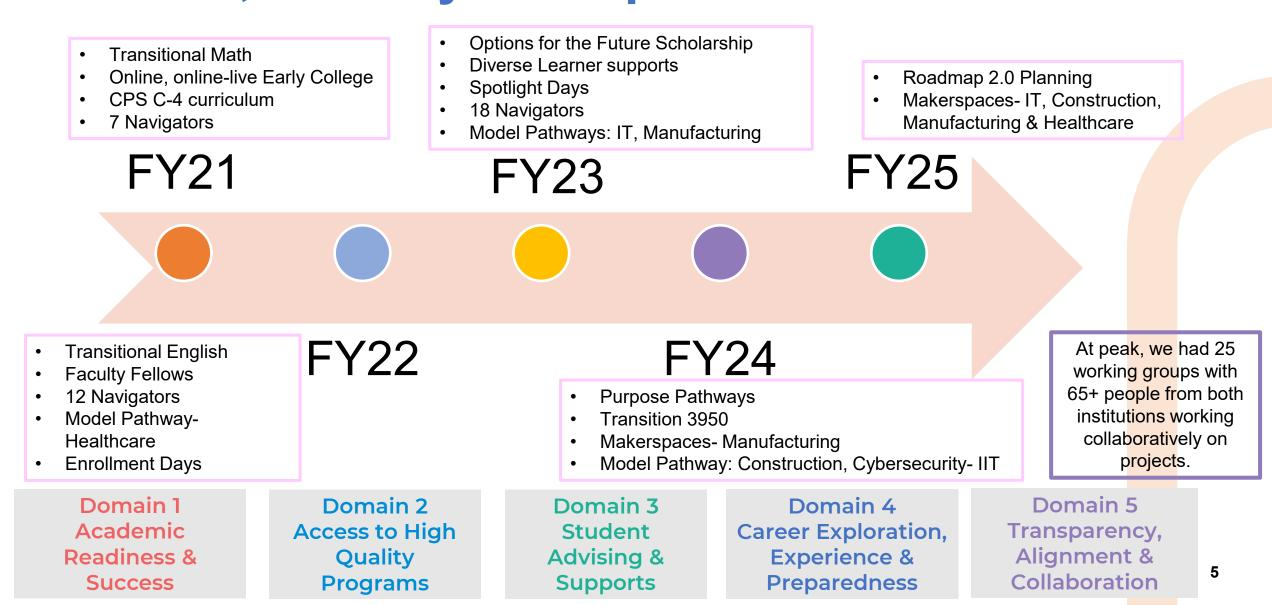
Postsecondary Enrollment: Measured by the percentage of students who enroll directly in a certificate, two-year or four-year program after high school.

Postsecondary Completion: Measured by the percentage of students who complete their postsecondary education, thereby earning a postsecondary credential (certificate, two-year or four-year degree).



Employment and Economic Mobility: Measured by the number of students completing successful job training and placement in Chicago's workforce to create economic mobility and inclusion in our economy.

The Chicago Roadmap: organized work in 5 Domains, with 5-year Implementation Plan





Program Updates by Domain



Domain 1: Academic Readiness & Success

The implementation of Transitional Math (TM) and Transitional English (TE) have significantly contributed to the increase in college readiness for CPS students AND positively impacted their retention at CCC.

		-				
$2019 \rightarrow 2023$ Impacts of		# of schools	тм	TE	Transitional Math Implementation	Transitional English Implementation
Transitiona	al Learning	FY20	36	0		print port of the second secon
Math	English	FY21	50	13		
		FY22	70	23		
Increased college math eligibility by 16%	Increased college level English eligibility by 13%	FY23	72	42		
		FY24	75	55		
<mark>41% → 57%</mark>	<mark>35% → 48%</mark>					
For Black students, increased college math eligibility by 22%	For Black students, increased college English eligibility by 19%				Sum of CPS Schools w/TM	Sum of CPS Schools w/TE
<mark>28% → 50%</mark>	25% → 44%					
Fall-to-Fall Retention for TM students compared to those placed into Dev Ed: 25% Higher	Fall-to-Fall Retention for TE students compared to those placed into Dev Ed: 12% Higher				Transitional Er IV Requireme	
						7

Domain 1: Academic Readiness & Success

Faculty Fellows makes big impact on Dual Credit Coursework

CPS & CCC Faculty collaborating to develop high-quality course material for Dual Credit courses. Teams of teachers develop syllabi on the CPS calendar timeline, course outline, formative & summative assessments & even sample assignments that are shared across all Dual Credit teachers.

FY22	FY23	FY24
 English 101 Math 125 CIS 101 & 116 BIO 120 & 116 	 English 102 Math 143 & 207 CIS 103 & 181 African American Studies 101 	 Spanish 1 & 2 Business 111 & 216



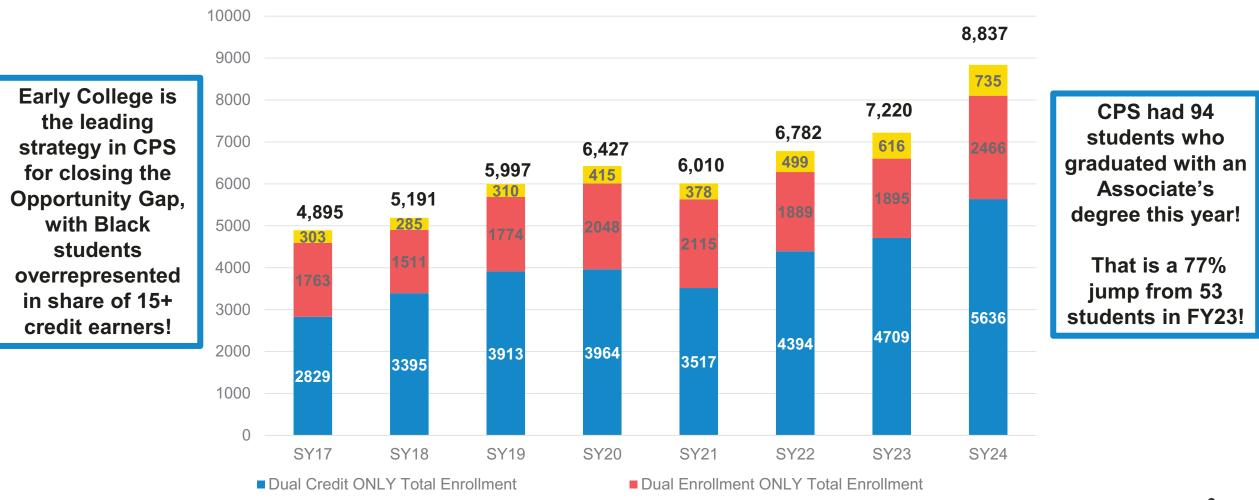
"These materials help me feel very confident that I am giving my students a true college experience." - CPS teacher

> "CPS teachers have the best rubrics! I took some back with me and shared with our whole department. Now we all use them!" - CCC faculty

Domain 2: Access to High Quality Programs

Significant Growth in Early College

Unduplicated Early College Enrollment Over Time



Dual Credit AND Dual Enrollment Total Enrollment

Domain 2: Access to High Quality Programs

Career Model Pathways: Packaged Early College & Workbased Learning Programming

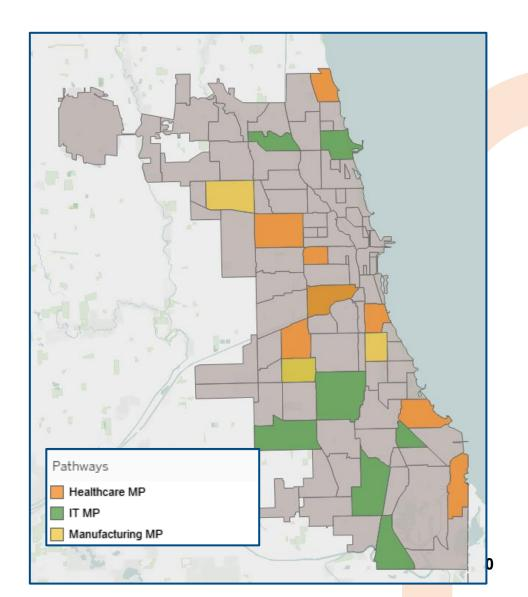
Strategic Early College Courses Accelerate Degree Attainment in High-Demand Industries....

Students have access to:

- At least 15+ Dual Credit Hours in career focused sequenced courses
- Attainment of Industry Recognized Credential
- Exclusive Work-based learning /Youth Apprenticeship Options

Current Landscape:

- Healthcare: 13 Schools
- IT: 12 Schools
- Manufacturing: 3 Schools
- Construction: City-wide Chicago Builds Program
- SY23 Enrollment: 416 students
- SY24 Enrollment: 963 students



Domain 3: Student Advising & Supports

Transition support programs expand, setting up students for success



Summer Start

- **FREE** 3-4 CH course of students' choosing
- English & Math academic support + re-testing opportunities
- College success-building wraparound supports, i.e., Purpose Pathway Curriculum
- Social engagement activities
- All 7 colleges, 70 students completed in summer 2024
- June 5—July 27

New: Transition 3950

- Following <u>HB3950</u>
- College success course
 - sequence available as Early College for CPS students with intellectual disabilities
- 64 student participants in fall 2023, 86 in spring 2024



ACCESS Orientation

- 46 students with disabilities attended from 27 different CPS high schools
 - 93% were Black (33%) or Latine (60%), demonstrating commitment to bridging the equity gap
- Received wraparound support, opportunity to build community, & direct connection to their campus ACCESS Center
- Gearing up for fall success coaching

Purpose Pathway

Implementation Timeline Pilot Program: Spring 2023 Additional Sessions: Summer 2023, Fall 2023, Spring 2024, Summer 2024 In progress: Turning curriculum into a 1-Credit Hour Interdisciplinary Studies Course Next Steps: Pilot in select Options Schools for Early College credit

Three words to describe how you are feeling after PP. Most common responses: ✓ Accomplished

- ✓ Accomplish ✓ Confident
- ✓ Excited





"I learned a lot

about myself and

how I can correlate

my goals with my

enjoyments." - PP

student

Phone (1) 312-553-2884 Email (2) AccessRoadmap@ccc.edu Website (ii) linktr.ee/AccessRoadmap

Domain 3: Student Advising & Supports

Scaled Pre-Enrollment Support led to the execution of our most successful Enrollment Days event yet!

City Key Event

Latinx Male

46%

Latinx

Female

54%

In-high-school application and FAFSA workshops

Students were Majority Black and Latinx Female students with 148 Black Male students and 258 Latinx Male students attended

	SY22	SY23	SY24		
Schools Attended	84 + 15 feeder visits	93 (including feeders)	80 + school visits		
Students Attended	1030 + 344 @feeders	~1200	1001		
Total Students Enrolled	135 (10%)	472 (40%)	502 (50%) +300 in post Enrollment Days efforts (80%)		
Attending Students by Ethnicity Grouped Other Demographics 7% Attending Black Students by Sex					

Latinx

56%

Black

37%

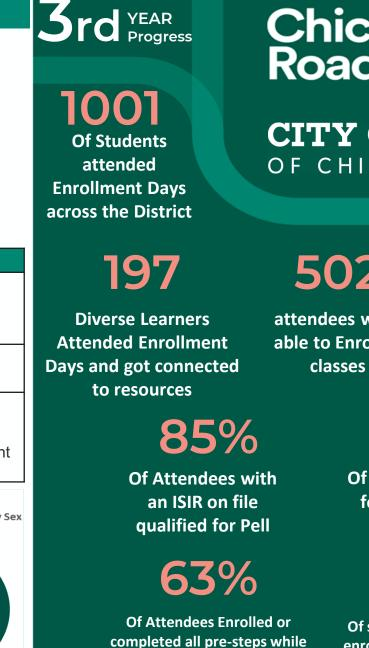
Black Male

40%

Black

Female

60%



on campus to become

"Enrollment Ready"

Chicago Roadmap >>>

CITY COLLEGES OF CHICAGO

502

810

attendees were able to Enroll in classes

Attendees came from Navigator schools

90%

Of Attendees qualify for Free/Reduced Lunch

71%

Of students with 3.0 GPA enrolled compared to 46% of students with Less than a 3.0 GPA


Domain 4: Career Exploration, Experience & Preparedness

Spotlight Days Bring Career Awareness to More than 3,000 Students This Year...

	# of schools	# of students
Middle Schools	66	1,481
High Schools	85	1,784
Total	151	3,265

To come in the career exposure and exploration ecosystem:

- Continued Spotlight Days, further embedded into College and Career Endorsement Pathway framework
- Expansion of **Makerspace events** to additional industries, including IT, healthcare, and construction, in alignment with Model Pathway programming
- Positioning of existing Aim 2 Launch summer curriculum as transition support program for CCC bound students in offered disciplines - reducing summer melt
- New offerings: coordinated job shadows, site visits, VR technology to bring hands-on experiences to the classroom



Domain 4: Career Exploration, Experience & Preparedness Evolution of Career Launch Chicago (CLC)



Cohort 3 (2024-2025)

- **21 students** will complete Youth Apprenticeships, 19 during senior year, 2 as recent HS grads
- **49 students** receiving discipline specific Aim 2 Launch curriculum, all attaining at least 6 college credits over the summer
 - + Aim 2 Launch completers not going on to a YA-ship will receive support in continuation of Early College coursework

NEW! Future of CLC

- CLC team will work with seniors interested in skilled trades, CCC or students who are undecided.
- CLC will source opportunities for students such as job shadows, facility tours, and CCC campus visits during the Fall, based on student interest. During Spring, CLC will connect students to Aim to Launch Summer program and Youth Apprenticeship opportunities for 1st year CCC students.
- Aim to Launch Summer Start program for current HS graduates– Summer melt prevention strategy & jumpstart on credit-bearing coursework.

Unique strengths of CLC:

- Holistic programming
- Significant team dedication to providing true wraparound supports and services
- Authentic and significant impact on students' futures

Challenges in scaling CLC:

- Significant human capital & personnel required with current model to deliver with fidelity
- Getting buy-in from
 employer partners

Looking Forward: Chicago Roadmap 2.0

Roadmap 2.0 Increasing Bachelor degree completion for CPS students in high-wage, high-growth industries.

With proper career exposure, exploration & experiences, students can make informed decisions on their goals.

- ★ Through Model Pathways & Early College, students will be able to make progress on their goals while in high school.
- ★ Extended Model Pathways will show students the *entire* path needed through Bachelor degree completion & beyond.

With the support of Education First, CPS, CCC & UIC are engaged in developing implementation plan

	Pillars of Roadmap 2.0	Current Work	Vision
1.	Providing information on relevant careers and labor market data	In Progress: Pathways criteria, degree mapping & opportunities for students In Progress: Marketing, Recruitment & Enrollment	Interactive website that houses all pathways, career possibilities and labor market data for school, student and family use
2. 3.	Streamline transition points to CCC and to 4-year colleges Provide wraparound supports to students at key points in their journeys.	In Progress: High Quality Advising & Supports	Cross-training CPS counselors, CCC & UIC Advisors
	Clearly mapping out the entire pathway to bachelor degree completion Embedding key model pathway courses through Early College so students can make progress during high school	Completed: 4 Extended Degree Pathways: Biological Sciences, Business - Accounting, Business - 7 Options, & Urban Elementary Education	Onboarding of additional four- year partners

Extended Model Pathways

Outlines Career & Post-baccalaureate Education Opportunities



Transfer Degree Plan

CPS Elementary Education Model Pathway Associate in Arts, Elementary Education Pathway Bachelor of Arts in Urban Education

> Starting Schools Chicago Public Schools (CPS) City Colleges of Chicago (CCC)

Destination School University of Illinois Chicago (UIC)

Starting Programs

Elementary Education Model Pathway (CPS) Associate in Arts Degree, Elementary Education Pathway (CCC) Destination Program Bachelor of Arts in Urban Education

Career Opportunities

The BA program in Urban Education leads to a State of Illinois Professional Educator License (PEL) in Elementary Education (Grades 1– 6) and completion of course requirements for the subsequent endorsement in Early Childhood Education (Birth to 2nd). The program is committed to preparing high-quality educators for urban neighborhood schools, in partnership with Chicago Public Schools.

Post Baccalaureate Education Opportunities

Students with a baccalaureate degree in Urban Education are prepared for Graduate College study, and can be admitted to master's degree programs, or become candidates for Doctor of Philosophy (PhD) programs.

Recommended Plan of Study

The following Transfer Plan represents one possible way to complete degree requirements. Contact your counselor/advisor to discuss specific course selections.

Any CCC course may be taken as part of the <u>Early College Programs</u>, offering free college coursework before high school graduation through Dual Credit or Dual Enrollment.

Many degree requirements can be satisfied with credit by examination (AP, IB, A Level, State Seal of Biliteracy). Please see the <u>UIC</u> <u>Undergraduate Catalog</u> for a list of exams, test scores, and corresponding UIC credit. Students must submit official examination results to the Office of Admissions before credit can be awarded.

Outlines each course through Bachelor degree completion, terms 1—8

CCC - Associate in Arts Degree/Elementary Education Pathway

	Course	Credit Hours	Associate of Science Requirement satisfied	Course Notes / Commonly applied Test Based Credit	UIC Equivalency
	ENGLISH 101	3	Composition	AP Engl Lang/Comp score 3-5	ENGL 160
	EDUC 101	3	Pathway Elective	Early College Sequence course	ED 100: Individual and Society GE; Major Core Req
	MATH 121	4	Math GE		MATH 140: Major Math Core Requirement
	POL SCI 201	3	Social/Behavioral Science GE	AP Government & Politics: US score 3-5	POLS 101: US Society GE – Major Core Requirement
	CHLD DV 120	3	Pathway Elective *Required Prerequisite for CHLD DV 262	Early College Sequence course (summer)	Early Childhood elective credit
Toto	al credits for Term 1	16		•	

Term 2

101111					
	ENGLISH 102	3	Composition		ENGL 161
	MATH 122	4	Math GE/ Pathway		MATH 141: Major Math Core
			elective		Requirement
	LIT 130	3	Humanities GE	AP English Literature &	LITERATURE Elective
				Composition score 3-5	
	HISTORY 111	3	Social Behavioral	AP US History score 4-5	HIST 103: Understanding the Past GE –
			Science GE		Major Core Req.
	*EDUC 2xx	*3	*Pathway Elective	*Not yet available.	*If approved - course will be equivalent
				Proposed Early College	to EDUC 205: Introduction to Race,
				Sequence course	Ethnicity, and Education; Term 5 UIC
					Major Core Curriculum Requirement

Total credits for Term 2 13-16

Term 3	Term 3						
	SPEECH 101	3	Oral Communication		COMM 100		
	GEOG 102	3	Social/Behavioral		GEOG 161: World Cultures GE-Major		
			Sciences GE		Core Requirement		
	CHLD DV 262	3	Pathway Elective	Early College Sequence	EPSY 382: Major Core Req		
				course (summer)			
	EDUC 203	3	Pathway Elective	Early College Sequence	ED 210 - ELECTIVE		

Transfer Plan Credit Summary

CCC credits: 62 earned credits for AS program UIC credits: 63 additional credit hours earned

Total Transfer credits: 62 credit hours transfer; 0 loss of cred

Total Degree Hours: 62 credit hours CCC + 63 credit hours UIC = 124 Total Credit Hours**

** Students who are interested in pursuing subsequent endorsement(s) are required to register for specific coursework that leads to those endorsements. Subsequent endorsements will require additional hours and time to complete the degree.

Questions?

Thank you!



Domain 2: Access to High Quality Programs Early College is expanding rapidly!

KEY METRICS							
CPS class of	2019	2020	2021	2022	2023	2024	GOAL 2025
15+ credits	327	350	235	463	620	727	1,500
% of CPS grads earning at least one credit at CCC	17%	19%	15%	18%	20%	22%	35%
Average # of college credits earned by CPS grads before HS graduation	1.24	1.41	1.04	1.43	1.7	1.94	3

Early College Attainment

CREDITS	2019	2022	2023	2024
1-8		3262	3434	3664
9-14		763	1008	1141
15-29		383	506	576
30-60+		77	114	151
Associate degree earners		31	53	94

Model Pathway Enrollment

Pathway	FY22	FY23	FY24**
Healthcare	211	200	423
IT	150	166	428
Manufactur g	in –	39	71
Constructio	on		41



Challenges/Opportunities:

- Qualified Teacher Shortage
- CPS Budget Crisis
- Early College Milestone Celebration Evolution

Next Steps:

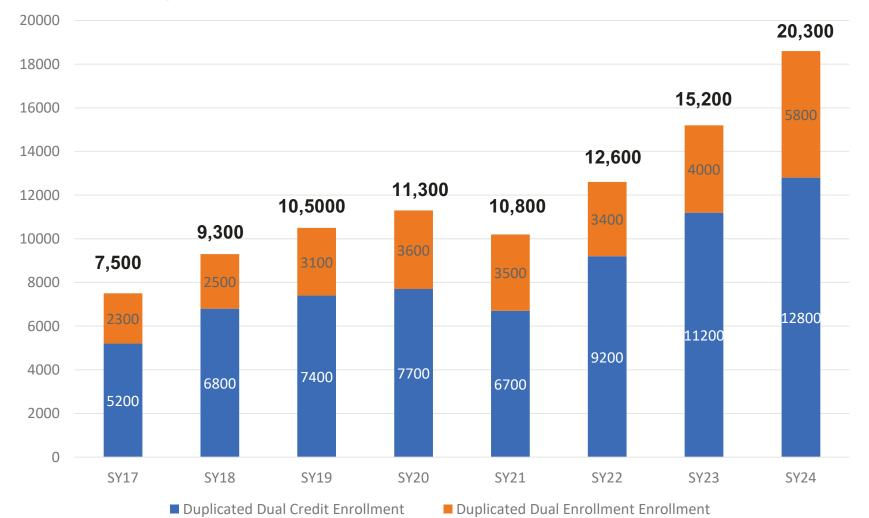
•

- Aligning student interest to EC pathways opportunities
- Strategic Dual Enrollment workstreams between institutions
- Exploring qualifications exemptions for students and teachers (e.g. Education, IT

Domain 2: Access to High Quality Programs

Significant Growth in Early College

Duplicated Enrollments in Dual Credit and Dual Enrollment



20

Domain 3: Student Advising & Supports

CCC new student enrollment outpaces Illinois Community College averages for both Fall & Spring FY24

	Fall 2023 (compared to Fall 2022)	Spring 2024 (compared to Spring 2023)
CCC	+12.7%	+9.2%
Illinois Community College Average	+5.7%	+5.1%
CCC/CPS Early College Growth	+34%	+15%
National Public 2-Year Average	+4.4%	+6.2%

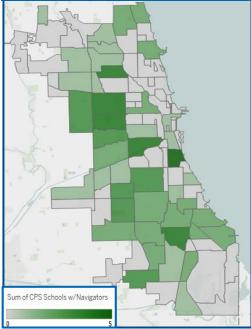
While new student enrollment direct from CPS (not Early College) is down 10% YOY for fall and spring enrollment (3831 to 3447), we have seen an increase in the share of students in our priority groups

CPS Class of	2021	2022	2023
Black students	19%	20%	22%
Options students	4%	7%	7%
Diverse Learners	13%	15%	16%

Domain 3: Student Advising & Supports

Leading Strategies					
Options Students	Diverse Learners	Black Students			
 5 Navigators dedicated solely to CPS Options Schools Options for the Future Scholarship for all Options graduates-regardless of GPA 	 CCC ACCESS Support Manager who works with CPS schools and students Special ACCESS Orientations held over the summer with \$250 stipend for students Success Coaching for first semester in college 	 Strategically moved Navigators to support more CPS schools/ small schools serving Black students on south and west sides 			

Navigator Support by High School Location



18 Navigators serve in 91 high schools, including District, Charters & Options

New this year! Transition 3950: College Success course for CPS students with Intellectual Disabilities				
	Fall 2023	Spring 2024		
# of CPS schools	5	6		
# of CPS students	64	86		



